BLACKROCK GLOBAL ETP LANDSCAPE

BLACKROCK°

AUGUST 2015



Summary

BlackRock ETP Research

A cross-regional team analyzing global markets to deliver insights on the intersection of investment trends and ETP flows

For inquiries, please email ETPresearch@BlackRock.com

ETP FLOWS CLIMB TO NEW YEAR-TO-DATE RECORD HIGH

- Global ETPs gathered \$17.2bn in August driven by non-U.S. developed markets equity and fixed income as concerns over flagging global growth returned and market volatility increased
- Demand held up for non-U.S. developed markets equity driven by pan-European exposures with \$6.2bn, Japan Equity with \$5.0bn and EAFE funds with \$1.2bn
- Investors redeemed (\$7.4bn) from emerging markets equity funds amid a bout of market volatility spurred by continued concerns over China and deflation
- Fixed income gathered \$8.3bn with an underlying shift to safety in government debt, which gathered \$7.1bn, while higher-yielding categories came under pressure with high-yield corporate bond outflows reaching (\$0.9bn)

Global ETP Highlights	3
Year-to-date Overview	5
Reference Schedules	
Flows by Listing Region	6
ETP Flows by Exposure	7

Global ETP Highlights

Global ETPs had inflows of \$17.2bn in August, focused in non-U.S. developed markets equities and fixed income. The industry remains on record pace with \$202.4bn yearto-date versus \$181.7bn for year-to-date 2014.

ETPs remained resilient in the face of record volumes on global exchanges as investors assessed lower global growth forecasts, rising volatility and falling oil prices.

Declines in China's stock market, weaker economic data and the devaluation of the renminbi stoked doubts about the Chinese economy, driving outflows from emerging markets equity and into safer fixed income categories.

While initially dampened by concerns in China, inflows quickly resumed to non-U.S. developed markets equities as the month progressed.

Japan equity (see below) posted strong results, as weaker than anticipated economic growth stoked expectations for additional stimulus. **Pan-European equity** maintained momentum with inflows of \$6.2bn coming on the back of a solid earnings season and **EAFE** products, which provide access to both European and Japanese markets, gathered \$1.2bn.

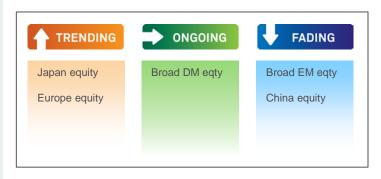
Currency-hedged equity remained steady with flows of \$3.3bn, focused in EAFE exposures with \$1.3bn, which comes despite a volatile month for the U.S. dollar.

SPOTLIGHT ON JAPAN EQUITY ETP EXPOSURES

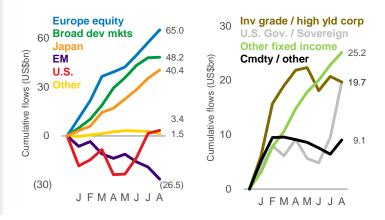
Japan exposures have been strong all year with record inflows of \$40.4bn year-to-date, already passing the 2013 full-year record of \$38.1bn. Despite recent headwinds, the Nikkei 225 Net Total Return Index has delivered a 9.1%² return compared with -4.2%³ for the S&P 500. Japan equity ETPs have had a number of tailwinds:

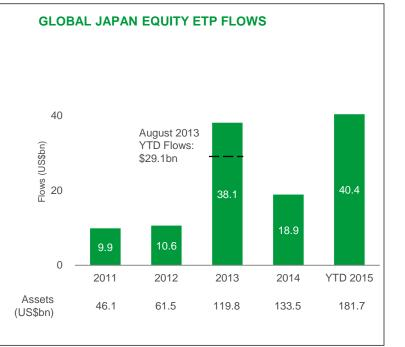
- Corporate governance reforms have been a boon to equities as companies raise dividends and increase stock buybacks
- Japanese pensions have been re-allocating toward equities, most notably the world's largest pension the \$1.2 trillion Government Pension Investment Fund (GPIF) which announced a planned 13 percentage point increase in its equity allocation late last year
- Inflation remains stubbornly short of the Bank of Japan's 2% target fueling hopes for more stimulus

KEY INVESTMENT THEMES / ETP FLOW TRENDS



GLOBAL ETP FLOWS BY ASSET CLASS & EXPOSURE¹ 2015 YTD flows: \$202.4bn





Global ETP Highlights (cont'd)

Total emerging markets (EM) equity outflows in August were (\$7.4bn) driven by **broad EM equities**, which slowed for a third consecutive month to (\$3.1bn), as well as **China equities** with (\$2.1bn), both declining over concerns about the slow-down in China.

Taiwan equity funds also suffered head-winds with redemptions of (\$1.2bn) as did **India equities** with outflows of (\$0.8bn). Year-to-date outflows from EM equities have fallen below March levels, now at (\$26.5bn).

Fixed income gathered \$8.3bn as investors sought the safety of **U.S. Treasury** and European **sovereign bond** funds which pulled in \$5.6bn and \$1.5bn, respectively. Asset gathering for government debt accelerated midmonth following the renminbi devaluation and comes amid speculation that the Fed may be cooling to the idea of September rate hike.

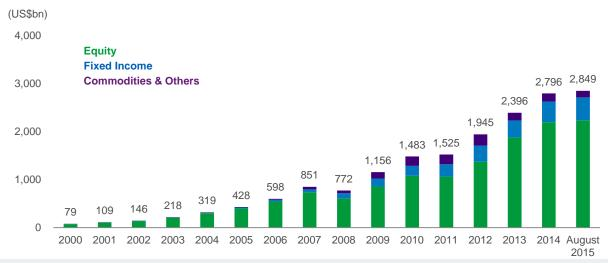
Conversely, higher-yielding fixed income categories came under pressure as spreads widened in light of falling global growth expectations and slumping energy prices, with some moderation after the price of oil rose sharply late in the month. **High yield corporate bond** funds shed (\$0.9bn) and **EM bond** funds, which also face headwinds from China, similarly suffered outflows of (\$1.0bn).

Commodities drew in \$2.3bn snapping a five-month streak of outflows. Despite volatility in oil prices, **crude oil** ETPs saw inflows of \$1.8bn. The volatility spikes this month also drove gold prices higher with **Gold** funds collecting \$0.4bn and **volatility-linked** alternative products picked up \$0.6bn.

RESULTS AT A GLANCE¹

(US\$bn)	August 2015	Dec 2014	August 2014
Monthly flows	17.2	60.8	25.9
Year-to-date flows	202.4	329.6	181.7
Assets	2,849	2,796	2,699
# of ETPs	5,709	5,431	5,266



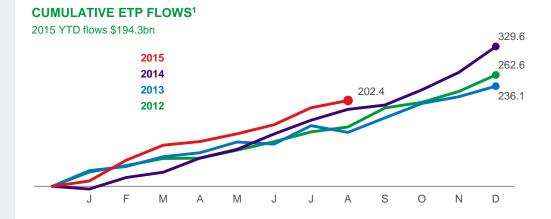


GLOBAL ETP ASSETS¹

Year-to-date Overview

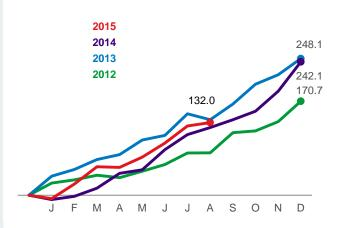
GLOBAL ETP FLOWS BY EXPOSURE¹

(US\$bn)		YTD 2015	YTD 2014	Annual 2014
Equity	Developed Markets Equity	158.5	111.5	243.9
	Emerging Markets Equity	(26.5)	11.5	(1.8)
	Total	132.0	123.0	242.1
Fixed Income	Government	16.5	18.4	19.5
	Investment Grade Corporate	14.7	13.2	22.4
	High Yield Corporate	5.0	1.5	3.8
	Others	25.2	22.7	39.1
	Total	61.4	55.7	84.9
Commodities & others	Total	9.1	2.9	2.6
Grand Total		202.4	181.7	329.6



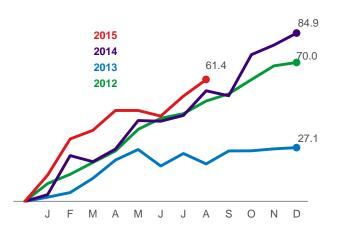
CUMULATIVE EQUITY ETP FLOWS¹

2015 YTD equity flows: \$127.9bn



CUMULATIVE FIXED INCOME ETP FLOWS¹

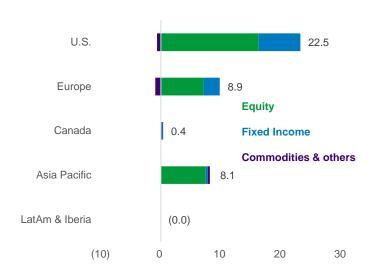
2015 YTD fixed income flows: \$57.0bn



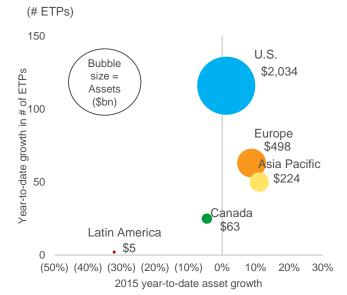
Flows By Listing Region

Highlights (US\$):1

- ► U.S.-listed funds drew in \$2.3bn in August driven by Treasury funds while pared by EM equity exposures
- Europe-listed ETP flows led all regions with \$9.0bn, building on momentum from July and following a slowdown in Q2
- Canada-listed ETPs gathered \$1.0bn to extend their streak of consecutive inflows to 19 months
- Asia Pacific-listed ETPs brought in \$5.1bn on strength in Japan equities and despite heightened volatility due to China



MONTH-TO-DATE FLOWS BY LISTING REGION¹



LISTING REGION VIEW¹

(US\$bn)	MTD Flows	YTD 2015 Flows	Share of YTD Flows	Current Assets	Share of Assets
US	2.3	121.7	60.1%	2,033.7	71.4%
Europe	9.0	58.6	28.9%	498.1	17.5%
Canada	1.0	8.0	3.9%	63.5	2.2%
Asia Pacific	5.1	15.4	7.6%	224.0	7.9%
Latin America & Iberia	(0.3)	(1.3)	-0.6%	5.3	0.2%
Middle East and Africa	Not available	Not available	NA	24.8	0.9%
Global ETP Total	17.2	202.4	100.0%	2,849.2	100.0%

ASSET GROWTH RATES AND # OF ETPs¹

ETP Flows by Exposure

(US\$bn)		MTD Flows	YTD Flows	Current Assets
Equity	US	1.8	3.4	1,240.7
	Broad Developed Markets	0.4	48.2	280.7
	Europe	7.8	65.0	254.9
	Asia-Pacific	3.6	42.9	223.0
	Canada	(0.0)	(1.1)	25.5
	Developed Equity	13.6	158.5	2,024.7
	Single Country	(4.1)	(20.0)	115.5
	Broad	(3.1)	(6.2)	92.1
	Regional	(0.2)	(0.2)	5.0
	Emerging Markets Equity	(7.4)	(26.5)	212.7
	Equity Total	6.2	132.0	2,237.4
Fixed Income	Investment Grade Corp	(0.1)	14.7	109.5
	Broad	1.0	8.5	71.6
	U.S. Government	5.6	10.7	55.2
	HY Corp	(0.9)	5.0	47.7
	Sovereign	1.5	5.9	47.8
	Municipal	0.1	2.4	17.4
	Other Fixed Income	1.2	14.3	125.7
	Fixed Income Total	8.3	61.4	475.0
Commodities	Gold	0.4	(1.4)	56.3
	Energy	2.0	9.3	15.0
	Silver	(0.1)	0.0	8.1
	Agriculture	(0.0)	(0.0)	3.6
	Other Precious Metals	(0.1)	(0.2)	21.6
	Other Commodities	0.1	(0.5)	13.0
	Commodities Total	2.3	7.3	117.5
Asset Allocation		(0.0)	0.8	6.7
Alternatives		0.7	1.0	8.0
Currency		(0.3)	(0.0)	4.7
Grand Total		17.2	202.4	2,849.2

Endnotes

The ETP (or exchange traded product) category encompasses any portfolio exposure security that trades intra-day on an exchange. The data for this report are captured from a number of sources by BlackRock including provider websites, fund prospectuses, provider press releases, provider surveys, Bloomberg, the National Stock Exchange, Strategic Insight Simfund, Wind, and the Bank of Israel. All amounts are reported in US dollars. Flows are derived using daily net asset values and shares outstanding using the most recent data we can capture at month-end. For products with cross-listings, we attribute net flows and assets to the primary listings. For Middle East and Africa, net flows data is not available. Assets are derived using shares outstanding and prices at the end of each month (or the closest date available). Where price is not available, we use an approximation. For ETPs listed in Israel, product level detail is not available. Product level information is aggregated by provider, asset class, exposure, region listed and replication method to produce the various analyses in the report.

- 1. Data is as of August 30, 2015 for Europe and August 31, 2015 for the US, Canada, Latin America, Israel, and some Asia ETPs. Some Asia ETP data is as of July 31, 2015. Global ETP flows and assets are sourced using shares outstanding and net asset values from Bloomberg for the US, Canada, Europe, Latin America and some ETPs in Asia. Middle East ETP assets are sourced from the Bank of Israel. ETP flows and assets in China are sourced from Wind. Inflows for years prior to 2010 are sourced from Strategic Insights Simfund. Asset classifications are assigned by the BlackRock based on product definitions from provider websites and product prospectuses. Other static product information is obtained from provider websites, product prospectuses, provider press releases, and provider surveys. Market returns are sourced from Bloomberg.
- 2. Source: Nikkei
- 3. Source: S&P

Index returns are for illustrative purposes only. Index performance returns do not reflect any management fees, transaction costs or expenses. Indexes are unmanaged and one cannot invest directly in an index. Past performance does not guarantee future results.

ABOUT BLACKROCK

BlackRock is a leader in investment management, risk management and advisory services for institutional and retail clients worldwide. At June 30, 2015, BlackRock's AUM was \$4.721 trillion. BlackRock helps clients meet their goals and overcome challenges with a range of products that include separate accounts, mutual funds, iShares® ETFs (exchange traded funds), and other pooled investment vehicles. BlackRock also offers risk management, advisory and enterprise investment system services to a broad base of institutional investors through BlackRock Solutions®. Headquartered in New York City , as of June 30, 2015, the firm had approximately 12,400 employees in more than 30 countries and a major presence in key global markets, including North and South America, Europe, Asia, Australia and the Middle East and Africa.

Disclaimer

NOTICE TO RESIDENTS IN THE UK:

BlackRock Advisors (UK) Limited is authorised and regulated by the Financial Conduct Authority ('FCA'), having its registered office at 12 Throgmorton Avenue, London, EC2N 2DL, England, Tel +44 (0)20 7743 3000.

This document has been provided by BlackRock in a private and confidential manner to professional and or institutional investors (as such term is defined according to applicable regulations in the relevant jurisdiction) only upon express request.

This document is solely for informational and educational purposes only and represents an assessment of the market environment at a specific time and is not intended to be relied upon by the reader as research, a forecast of future events or a guarantee of future results.

This publication does not provide financial, investment or tax advice or information relating to the securities of any particular fund or other issuer. The information and opinions included in this publication are based on publicly available information, are subject to change and should not be relied upon for any purpose other than general information and education. This publication has been prepared without regard to the individual financial circumstances and objectives of those who receive it and the types of securities discussed in this publication may not be suitable for all investors.

The information included in this document has been taken from trade and other sources considered to be reliable. This document is published in good faith but no representation or warranty, express or implied, is made by BlackRock or by any person as to its accuracy or completeness and it should not be relied on as such. BlackRock or any of its directors, officers, employees or agents shall have no liability for any loss or damage arising out of the use or reliance on the material provided including without limitation, any loss of profit or any other damage, direct or consequential. Any opinions expressed in this document reflect our analysis at this date and are subject to change.

This is not a recommendation, offer or solicitation to buy or sell any securities or to adopt any strategy in any jurisdiction.

This document has not been prepared, reviewed or distributed by any broker-dealer affiliate of BlackRock and should not be deemed a product of any such affiliate.

BlackRock has not performed any due diligence on products which are not managed by BlackRock and accordingly does not make any remark on their suitability for investment purposes. Past performance is not a guide to future performance . Income is not fixed and may fluctuate. Exposure to foreign currencies can be affected by exchange rate movements.

This document or any portion hereof may not be reprinted, sold or redistributed without authorisation from BlackRock Advisors (UK) or its affiliates (together, 'BlackRock').

TO RESIDENTS IN THE UNITED STATES:

This publication has not been prepared, reviewed or distributed by any broker-dealer affiliate of BlackRock and should not be deemed a product of any such affiliate. This publication does not provide financial, investment or tax advice or information relating to the securities of any particular fund or other issuer. The information and opinions included in this publication are based on publicly available information, are subject to change and should not be relied upon for any purpose other than general information and education. This publication has been prepared without regard to the individual financial circumstances and objectives of those who receive it and the types of securities discussed in this publication may not be suitable for all investors. The information included in this document has been taken from trade and other sources considered to be reliable. This document is published in good faith but no representation or warranty, express or implied is made by BlackRock or by any person as to its accuracy or completeness and it should bot be relied on as such. BlackRock or any of its directors, officers, employees or agents shall have no liability for any loss or damage arising out of the use or reliance on the material provided including without limitation, any loss of profit or any other damage, direct or consequential. Any opinions expressed in this document reflect our analysis at this date and are subject to change. This is not a recommendation, offer or solicitation to buy or sell any securities or to adopt any strategy in any jurisdiction.

Disclaimer (continued)

NOTICE TO RESIDENTS IN AUSTRALIA:

Issued in Australia by BlackRock Investment Management (Australia) Limited ABN 13 006 165 975, AFSL 230523 ("BlackRock Australia") to institutional investors only. iShares® exchange traded funds ("ETFs") that are made available in Australia are issued by BlackRock Australia, iShares, Inc. ARBN 125 632 279 and iShares Trust ARBN 125 632 411. BlackRock Australia is the local agent and intermediary for iShares ETFs that are issued by iShares, Inc. and iShares Trust. BlackRock Australia is a wholly-owned subsidiary of BlackRock, Inc. (collectively "BlackRock"). A Product Disclosure Statement ("PDS") or prospectus for each iShares ETF that is offered in Australia is available at iShares.com.au. You should read the PDS or prospectus and consider whether an iShares ETF is appropriate for you before deciding to invest. iShares securities trade on ASX at market price (not, net asset value ("NAV")). iShares securities may only be redeemed directly by persons called "Authorised Participants". This information is general in nature, and has been prepared without taking into account any individual's objectives, financial situation, or needs. You should seek independent professional legal, financial, taxation, and/or other professional advice before making an investment decision regarding the iShares funds.

FOR INVESTORS IN CANADA:

The information and opinions herein are provided for informational purposes only, are subject to change and should not be relied upon as the basis for investment decisions. Past performance is not necessarily indicative of future performance. This document is not and should not be construed as a solicitation or offering of units of any funds or other security in any jurisdiction. No part of this publication may be reproduced in any manner without prior written permission of BlackRock Asset Management Canada Limited and/or its affiliates.

FOR INVESTORS IN HONG KONG:

Some of the funds mentioned herein have not been registered with the Securities and Futures Commission for offering or distribution in Hong Kong. Accordingly, this material may not be circulated or distributed, nor may the funds be offered or sold whether directly or indirectly, to any person in Hong Kong other than to a Professional Investor as defined in the Securities and Futures Ordinance ("SFO") (Cap. 571 of the laws of Hong Kong) and any regulations there under.

NOTICE TO RESIDENTS IN INDIA:

This document is intended for information purposes only and does not constitute investment advice or an offer to sell or solicitation of an offer to buy the funds described herein. This document has been provided by BlackRock in a private and confidential manner to financial intermediaries only upon their request. The funds mentioned herein have not been registered with any authorities in India.

NOTICE TO RESIDENTS IN JAPAN:

This document is solely for educational purposes and does not constitute advertisement of financial services targeted at investors in Japan. This document is intended for information purposes only and does not constitute investment advice or an offer to sell or solicitation of an offer to buy the funds described herein. This document has been provided by BlackRock in a private and confidential manner to Qualified Institutional Investors (as defined in the Financial Instruments and Exchange Law of Japan) only upon their request.

FOR INSTITUTIONAL AND PROFESSIONAL INVESTORS ONLY IN LATIN AMERICA:

In Latin America, for Institutional and Professional Investors only. This material is solely for educational purposes only and does not constitute an offer or a solicitation to sell or a solicitation of an offer to buy any shares of any securities (nor shall any such securities be offered or sold to any person) in any jurisdiction within Latin America in which an offer, solicitation, purchase or sale would be unlawful under the securities law of that jurisdiction. It is possible that all or some of the funds mentioned or inferred to in this material have not been registered with the securities regulator of Brazil, Chile, Colombia, Mexico and Peru or any other securities regulator in any Latin American country, and thus, might not be publicly offered, purchased or sold within any such country. The securities regulators of such countries have not confirmed the accuracy of any information contained herein. No information discussed herein can be provided to the general public in Latin America.

NOTICE TO RESIDENTS IN SINGAPORE:

This document is provided by BlackRock (Singapore) Limited (company registration number: 200010143N) for use with institutional investors only. This document has not been registered as a prospectus with the Monetary Authority of Singapore (MAS). Some of the funds mentioned herein have not been registered with the MAS for distribution in Singapore. Accordingly, this and any other document or material in connection with the offer or sale of the Shares may not be circulated or distributed, nor may the Shares be offered or sold, whether directly or indirectly, to any person in Singapore other than (i) to an institutional investor pursuant to Section 304 of the Securities and Futures Act (SFA) or (ii) otherwise pursuant to, and in accordance with the conditions of, any other applicable provision of the SFA. First sales of the Shares acquired pursuant to Section 304 of the SFA.

NOTICE TO RESIDENTS IN SOUTH AFRICA:

BlackRock Investment Management (UK) Limited is registered with the South African Financial Services Board, FSP No. 43288.

NOTICE TO RESIDENTS IN THAILAND:

This document is intended for information purposes only and does not constitute investment advice or an offer to sell or solicitation of an offer to buy the funds described herein. This document has been provided by BlackRock in a private and confidential manner to institutional investors only upon their request. The funds mentioned herein have not been registered with any authorities in Thailand, and accordingly, this document may not be circulated or distributed, nor may the shares of these funds be offered or sold whether directly or indirectly, to any person in Thailand.

NOTICE TO RESIDENTS IN VIETNAM:

This document is intended for information purposes only and does not constitute investment advice or an offer to sell or solicitation of an offer to buy the funds described herein. This document has been provided by BlackRock in a private and confidential manner to institutional investors only upon their request. The funds mentioned herein have not been registered with any authorities in Vietnam, and accordingly, this document may not be circulated or distributed, nor may the shares of these funds be offered or sold whether directly or indirectly, to any person in Vietnam.

© 2015 BlackRock Advisors (UK) Limited. All rights reserved. Registered Company No. 00796793. All rights reserved. Calls may be monitored or recorded.

BLACKROCK, BLACKROCK SOLUTIONS, and iSHARES, are registered and unregistered trademarks of BlackRock, Inc. or its subsidiaries in the United States and elsewhere. All other marks are those of their respective owners.



iS-16477-0915